

DATE:

CHECKED:

## HRL-0550-1 HEATLESS DESICCANT AIR DRYER **GENERAL ARRANGEMENT**

DRAWING NO. AT20-534

SHEET: 1 OF 2

INCHES = $\pm$  1/2 "

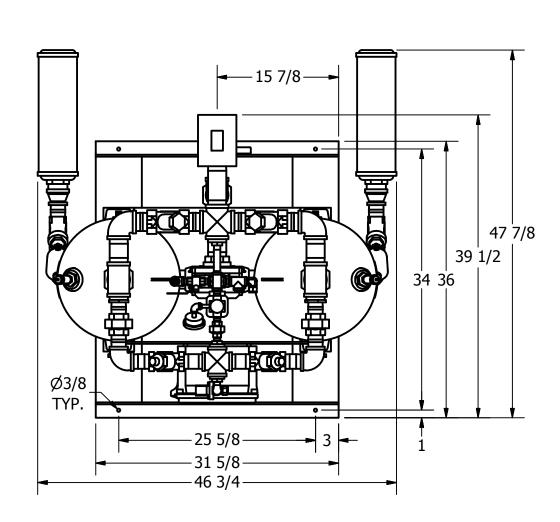
**TOLERANCES UNLESS** OTHERWISE SPECIFIED:

FRACTIONS =± 1/4 " ANGLES  $=\pm$  3°

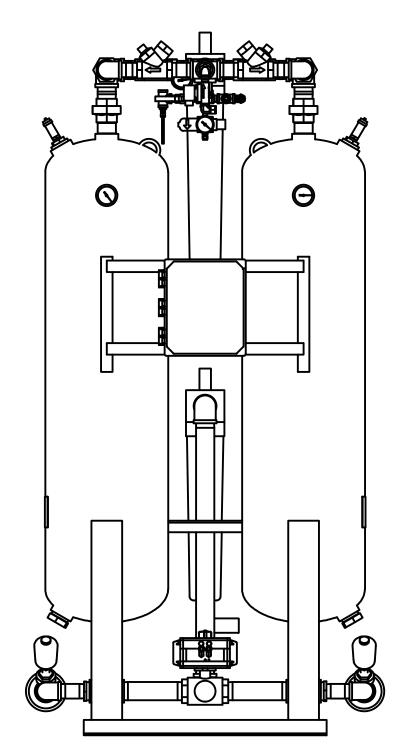
FINISH = 250

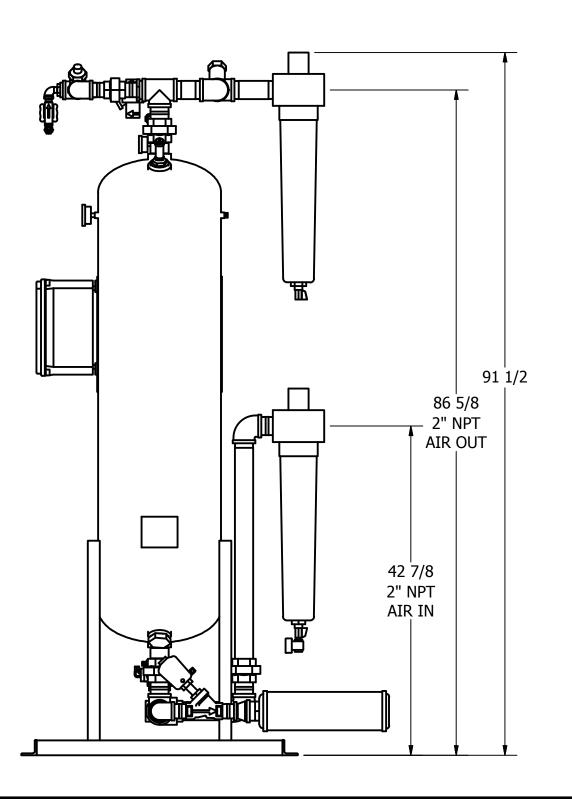
THE SPECIFICATIONS AND DRAWINGS DISCLOSED HEREIN ARE THE SOLE PROPERTY OF ALTEC AIR, AND SHALL NOT BE COPIED OR USED AS THE BASIS FOR SALE OR MANUFACTURE WITHOUT EXPRESS WRITTEN PERMISSION.

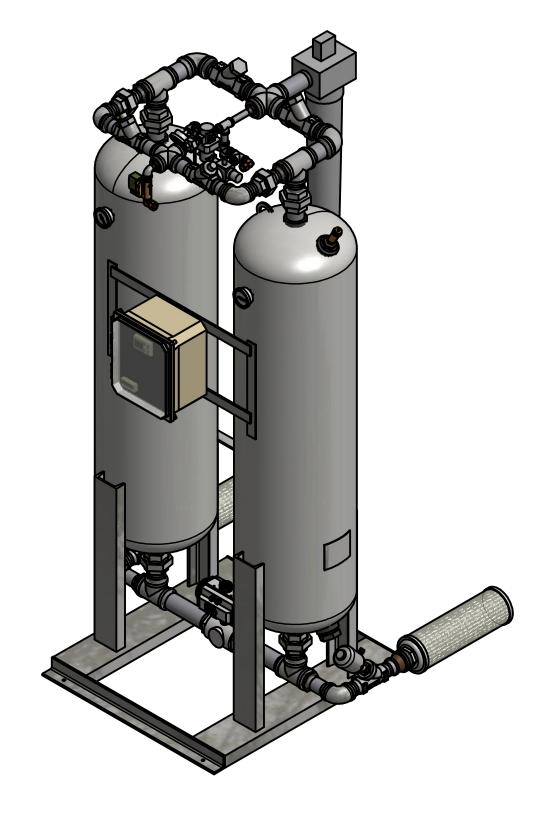
	REVISION LOG						
REV.	ECO.	DESCRIPTION	DATE	APPROVED			
Е	1185	PRODUCTION UPDATES	9/21/2021	WS			



SCALE: N/A







PRELIMINARY



DATE:

CHECKED:

## HRL-0550-1 HEATLESS DESICCANT AIR DRYER GENERAL ARRANGEMENT

DRAWING NO.

SCALE: N/A

AT20-534

SHEET: 2 OF 2

TOLERANCES UNLESS OTHERWISE SPECIFIED:

FRACTIONS =± 1/4 "

ANGLES =  $\pm$  3° INCHES =  $\pm$  1/2 "

REV. ECO.

Ε

1185

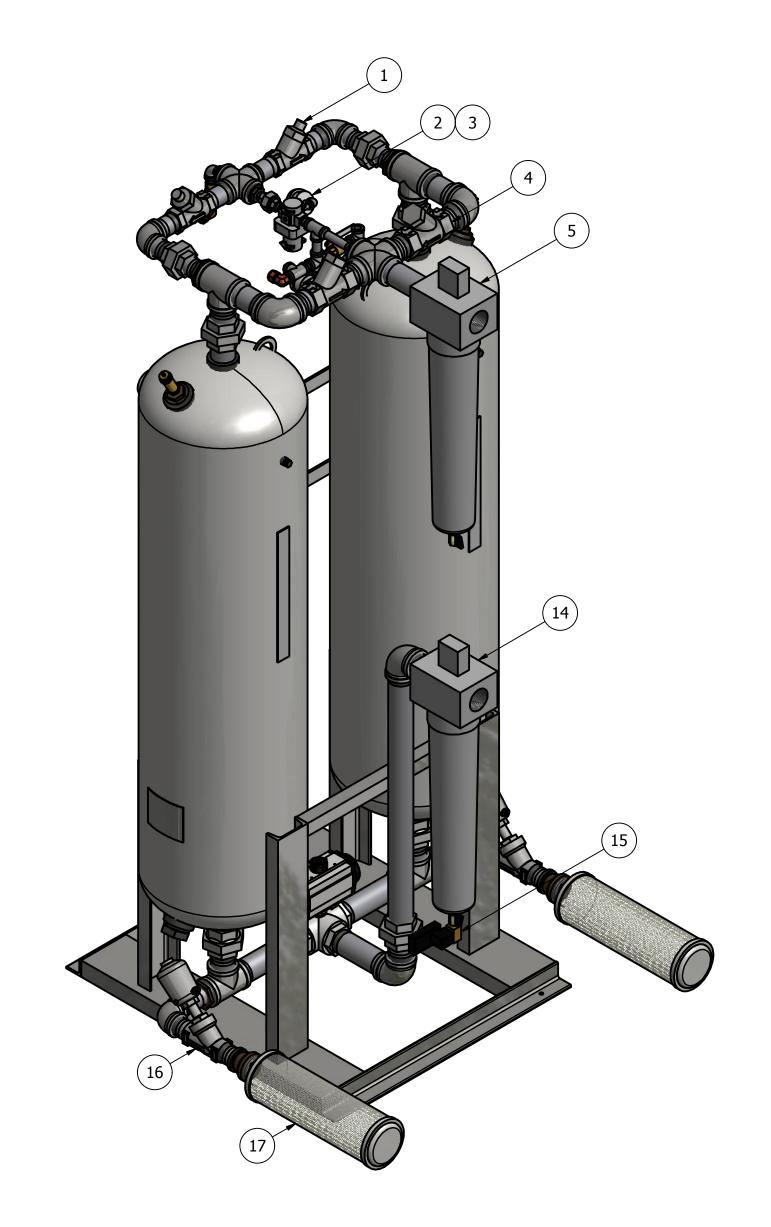
FINISH = 250

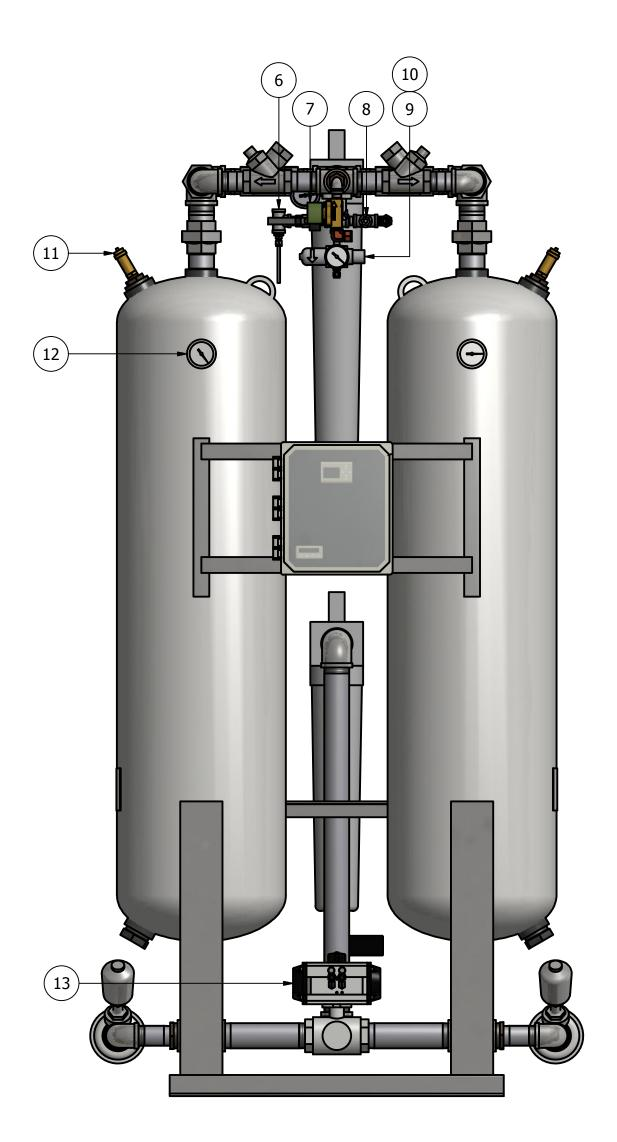
THE SPECIFICATIONS AND DRAWINGS DISCLOSED HEREIN ARE THE SOLE PROPERTY OF ALTEC AIR, AND SHALL NOT BE COPIED OR USED AS THE BASIS FOR SALE OR MANUFACTURE WITHOUT EXPRESS WRITTEN PERMISSION.

REVISION LOG

DESCRIPTION
DATE APPROVED
PRODUCTION UPDATES
9/21/2021 WS

PARTS LIST					
ITEM	QTY	DESCRIPTION			
1	2	CHECK VALVE, PURGE			
2	1	PRESSURE REGULATOR, PURGE			
3	1	PRESSURE GAUGE, PURGE			
4	2	CHECK VALVE, OUTLET			
5	1	PARTICULATE AFTER-FILTER			
6	1	DEW POINT MONITOR (OPTIONAL)			
7	1	REPRESS VALVE			
8	1	MOISUTRE INDICATOR			
9	1	PRESSURE REGULATOR, CONTROL			
10	1	PRESSURE GAUGE, CONTROL			
11	2	RELIEF VALVE, TANK			
12	2	PRESSURE GAUGE, TANK			
13	1	3-WAY BALL VALVE, INLET			
14	1	COALESCER PRE-FILTER			
15	1	TIMED DRAIN			
16	2	ANGLE BODY VALVE, EXHAUST			
17	2	MUFFLER, EXHAUST			
18	600 LBS	DESICCANT			





**PRELIMINARY**